

# REESE Elite Pop-In Gooseneck Ball

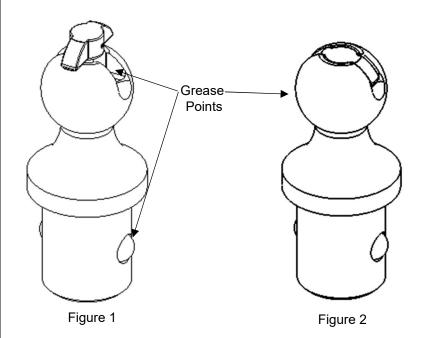
Part Number(s):

19311, 19314, 19315, 19317

## **Use & Maintenance Instructions**

WARNING: Under no circumstances do we recommend exceeding the towing vehicle manufacturers recommended vehicles towing capacity. Failure to follow instructions for installation and use may cause property damage, injury or death.

## READ ALL INSTRUCTIONS BEFORE STARTING THE INSTALLATION OR USE



Handle shall not protrude above top surface when installed

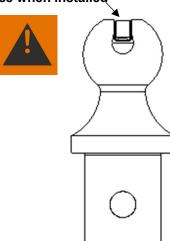


Figure 3 (Side View)

#### **Gooseneck Ball Installation Instructions**

- Visually inspect all surfaces of the gooseneck receiver hitch. Check for dirt, buildup, or debris, damage or
- 2) Wipe any dirt, build up, or debris from the gooseneck receiver.
- Move handle to unlocked position shown in Figure 1, then insert Gooseneck ball into receiver opening.
- 4) Rotate handle to locked position as shown in Figure 2 & 3. Handle should drop below the top surface of the gooseneck ball.

Note: If handle does not fully seat, the gooseneck ball is not fully engaged - DO NOT TOW. Remove ball and inspect both ball and receiver for any damage, dirt or debris. If there is damage DO NOT TOW. If there is any dirt/debris, clean as instructed below, then repeat steps 2 & 3 above.

#### **Gooseneck Ball Periodic Maintenance Instructions**

The gooseneck ball should be stored when not in use. Periodically monitor the product for any change in gooseneck ball handle pull force or ball bearing function.

Maintenance (Each Use):

- Using a shop rag, remove any dirt, buildup, or debris from the gooseneck ball. Main locations shown in Figure 4.
- Using the gooseneck ball grease points shown in Figure 1, spray White Lithium grease.
- Remove from hitch when not in use.

## Note: For any questions, please

- Scan QR code
- Visit https://qr.towingproducts.net
- Or call Technical Service at: 1-800-632-3290

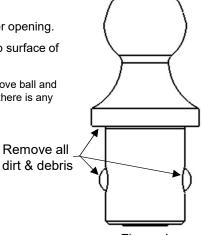


Figure 4





#### **Product Instructions:**

Pop-In ™ Ball

Part Number Purchased:
Place of Purchase:
Date of Purchase:
Part Manufactured Date:

Register Your Product: http://www.reeseprod.com/register-product

NOTES:			

#### LIMITED LIFETIME WARRANTY

- 1. Limited Lifetime Warranty ("Warranty"). Horizon Global ("We" or "Us") warrants to the original consumer purchaser only ("You") that the product will be free from material defects in both material and workmanship for a period of lifetime of ownership, ordinary wear and tear excepted; provided that installation and use of the product is in accordance with product instructions. There are no other warranties, express or implied, including the warranty of merchantability or fitness for a particular purpose. This warranty is not transferable.
- 2. Limitations on the Warranty. This Warranty does not cover: (a) normal wear and tear; (b) damage through abuse, neglect, misuse, or as a result of any accident or in any other manner; (c) damage from misapplication, overloading, or improper installation; (d) improper maintenance and repair; and (e) product alteration in any manner by anyone other than Us, with the sole exception of alterations made pursuant to product instructions and in a workmanlike manner.
- 3. Obligations of Purchaser. To make a Warranty claim, contact Us at 47912 Halyard Drive Suite 100, Plymouth, MI, 48170, 1-800-632-3290, identify the product by model number, and follow the claim instructions that will be provided. Any returned product that is replaced by Us becomes our property. You will be responsible for return shipping costs. Please retain your purchase receipt to verify date of purchase and that You are the original consumer purchaser. The product and the purchase receipt must be provided to Us in order to process Your warranty claim.
- **4. Remedy Limits.** Product replacement is Your sole remedy under this Warranty. We shall not be liable for service or labor charges incurred in removing or replacing a product or any incidental or consequential damages of any kind.
- **5. Assumption of Risk.** You acknowledge and agree that any use of the product for any purpose other than the specified use(s) stated in the product instructions is at Your own risk.
- 6. Governing Law. This Warranty gives You specific legal rights, and You also may have other rights which vary from state to state. This Warranty is governed by the laws of the State of Michigan, without regard to rules pertaining to conflicts of law. The state courts located in Oakland County, Michigan shall have exclusive jurisdiction for any disputes relating to this Warranty.

Horizon Global America, Inc 47912 Halyard Drive Suite 100 Plymouth, MI 48170

©2021 Horizon Global America Inc. Page 2 of 2 19311N 6/27/2021 Rev. D